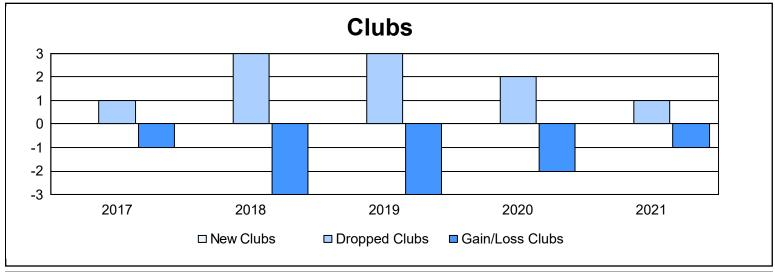
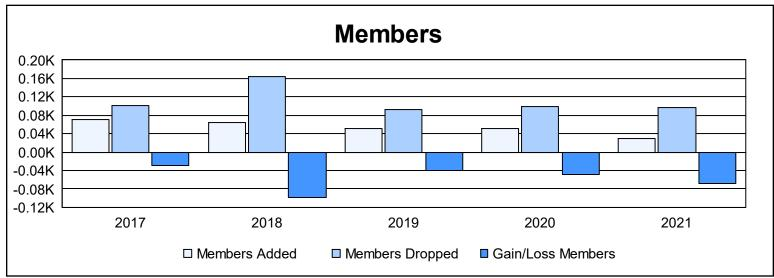
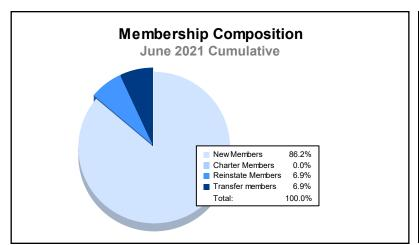
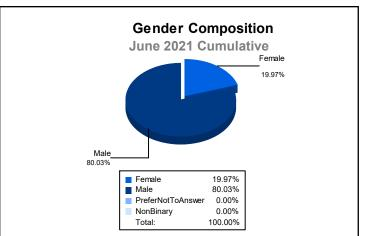
District 9 NW As of June 2021 Cumulative

Year	New Clubs	Dropped Clubs	Gain/ Loss Clubs	New Members	Charter Members	Reinstate Members	Transfer Members	Total Member Added	Total Members Dropped	Gain/ Loss Members
2016-2017	0	1	-1	66	0	4	1	71	101	-30
2017-2018	0	3	-3	33	3	26	3	65	164	-99
2018-2019	0	3	-3	37	2	11	2	52	93	-41
2019-2020	0	2	-2	49	0	1	2	52	100	-48
2020-2021	0	1	-1	25	0	2	2	29	97	-68
Average	0	2	-2	42	1	9	2	54	111	-57









MBR0065 Page 2 of 2 5/10/2022 2:54:22AM